SUBMITTAL SHEET

Form Number DS1403.2

Effective Date 1/01 Replaces DS1403.1

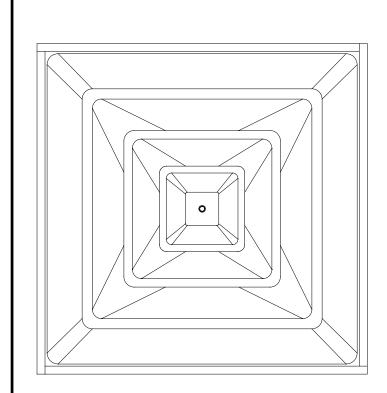


JOB NAME ARCHITECT ENGINEER CONTRACTOR LOCATION

SERIES 1400A / 51400A

ROUND NECK

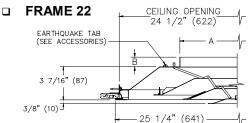
24"x 24" SQUARE DIFFUSER FACE - WITH ADJUSTABLE PATTERN CONTROL

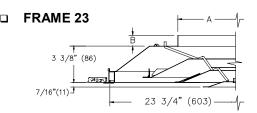


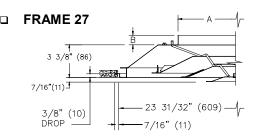
FACE VIEW - FRAME 23
SEE SPECIFIC FRAME DETAILS FOR OTHER DIMENSIONS

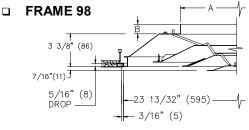
DIMENSIONS ARE SHOWN AS INCHES (MM)

NOMINAL NECK SIZE	A	1400A B	51400A B
06	5 7/8" (149)	1" (25)	1 1/2" (38)
80	7 7/8" (200)	1" (25)	1 1/2" (38)
10	9 7/8" (251)	1 1/2" (38)	1 1/2" (38)
12	11 7/8" (302)	1 1/2" (38)	1 1/2" (38)
14	13 7/8" (352)	1 1/2" (38)	1 1/2" (38)
15	14 7/8" (378)	1 1/2" (38)	1 1/2" (38)









FRAME STYLES

NOTES:

- 1. 1400A CONSTRUCTION IS STEEL.
- 2. 51400A CONSTRUCTION IS ALUMINUM.
- 3. CORES HAVE ADJUSTABLE PATTERN CONTROLLERS.
- 4. FRAME 22 ALWAYS INCLUDES AN ALUMINUM MOUNTING FRAME.
- 5. INLET SIZES 6 & 8 HAVE A BLANK OFF DISK WELDED TO THE 'C-WING' TO ENHANCE PERFORMANCE.
- 6. STANDARD FINISH IS 44 WHITE.

ACCESSORIES:

ALL MODELS COME WITH TWO EARTHQUAKE TABS.