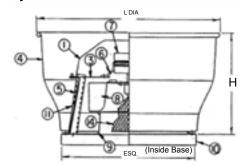
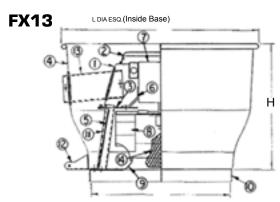
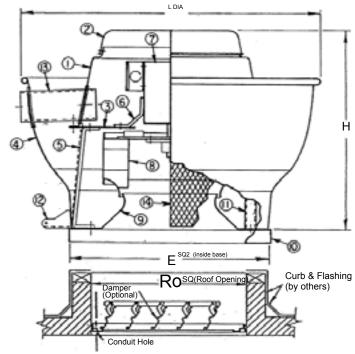
Fumex - Direct Drive

FX08, 10 & 11





FX16, 18



"Field Built Curb Detail"

Legend

- 1. Motor Dome
- 2. Motor Hood Top
- 3. Top Plate
- 4. Discharge Apron
- 5. Structural Support Braces
- 6. Motor Mounting Brackets
- 7. Motor
- 8. Centrifugal Fan Wheel With Cooling Vanes
- 9. Spun Venturi
- 10. Mounting Base

- 11. Conduit Guide
- 12. Drain Spout

(Models FX13, FX16 & FX18)

13. Cooling Tube

(Models FX13, FX16 & FX18)

14. Aluminum Bird Screen

Dimensional Data

	Standard and Green Plus Direct Drive Models					
Dimensions	FX08SR	FX10SR	FX11VSR/Q	FX13VSR/Q	FX16VSR FX16Q	FX18V
L ^{DIA.}	25	25	25	25 1/2	30 3/4	39
Н	14 1/8	14 1/8	14 1/8	16 1/2	22 3/8	31
E†sq.	18 1/2	18 1/2	18 1/2	18 1/2	20 1/2	28 1/2
Ro ^{sq.}	9	11 1/2	11 1/2	11 1/2	16	20

† Outside dimension of curb should be 1 1/2" less than 'E' dimension.

All dimensions in inches.

Material: Spun Aluminum Housing



Submittal Sheet

Fumex - Direct Drive

Spun Aluminum

Centrifugal Upblast Roof Exhauster